## The southern Jiangsu coast is a critical moulting site for Spoon-billed Sandpiper *Calidris pygmaea* and Nordmann's Greenshank *Tringa guttifer*

ZIYOU YANG<sup>1</sup>, BENJAMIN J. LAGASSÉ<sup>2</sup>, HUI XIAO<sup>3,4</sup>, MICHA V. JACKSON<sup>5</sup>, CHUNG-YU CHIANG<sup>6</sup>, DAVID S. MELVILLE<sup>7</sup>, KAR SIN KATHERINE LEUNG<sup>8</sup>, JING LI<sup>1</sup>, LIN ZHANG<sup>1</sup>, HE-BO PENG<sup>9,10</sup>, XIAOJING GAN<sup>11</sup>, WEN-LIANG LIU<sup>12</sup>, ZHIJUN MA<sup>13</sup>, CHI-YEUNG CHOI<sup>5,14\*</sup>

<sup>&</sup>lt;sup>1</sup> Spoon-billed Sandpiper (Shanghai) Environmental Protection Technology Co., Ltd., Shanghai, 201100, People's Republic of China.

<sup>&</sup>lt;sup>2</sup> Department of Integrative Biology, University of Colorado Denver, Denver, CO 80204, USA.

<sup>&</sup>lt;sup>3</sup> School of Earth and Environmental Science, University of Queensland, Brisbane, QLD 4072, Australia.

<sup>&</sup>lt;sup>4</sup> CSIRO, EcoSciences Precinct, 41 Boggo Road, Dutton Park, Qld 4102, Australia.

<sup>&</sup>lt;sup>5</sup> School of Biological Sciences, University of Queensland, Brisbane, QLD 4072, Australia.

<sup>&</sup>lt;sup>6</sup> Centre for Tropical Ecology and Biodiversity, Tunghai University, Taiwan.

<sup>&</sup>lt;sup>7</sup> 1261 Dovedale Road, RD 2 Wakefield, Nelson 7096, New Zealand.

<sup>&</sup>lt;sup>8</sup> Hong Kong Waterbirds Ringing Group.

<sup>&</sup>lt;sup>9</sup> Conservation Ecology Group, Groningen Institute for Evolutionary Life Sciences, University of Groningen, P.O. Box 11103, 9700 CC Groningen, The Netherlands.

<sup>&</sup>lt;sup>10</sup> NIOZ Royal Netherlands Institute for Sea Research, Department of Coastal Systems and Utrecht University, Den Burg, Texel, The Netherlands.

<sup>&</sup>lt;sup>11</sup> The Paulson Institute (U.S.), Unit 919, Tower 1, Beijing Sun Dong An Plaza, 138 Wang Fu Jing Street, Dong Cheng District, Beijing, China.

<sup>&</sup>lt;sup>12</sup> School of Ecological and Environmental Sciences, East China Normal University, Shanghai, 200241, People's Republic of China.

<sup>&</sup>lt;sup>13</sup> Ministry of Education Key Laboratory for Biodiversity Science and Ecological Engineering, Institute of Biodiversity Science, Fudan University, Shanghai, 200433, People's Republic of China.

<sup>&</sup>lt;sup>14</sup> School of Environmental Science and Engineering, Southern University of Science and Technology, Shenzhen, China.

<sup>\*</sup>Author for correspondence, e-mail: <a href="mailto:choimo@yahoo.com">choimo@yahoo.com</a>




Figure S1. Two examples of the photos taken by citizen photographers, showing moult of the primary feathers of a) Spoon-billed Sandpiper (moult score: 5554400000) on 12 August, 2015 and b)

Nordmann's Greenshank (moult score: 5554211000) on 20 August, 2014.

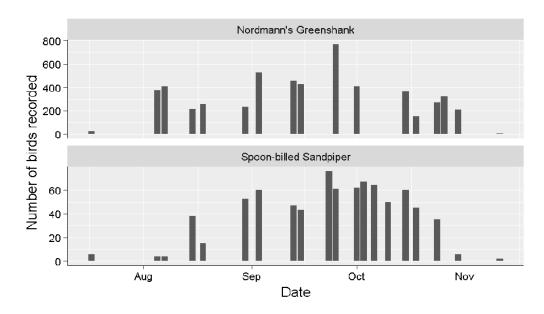


Figure S2. The number of Spoon-billed Sandpipers and Nordmann's Greenshanks recorded from July to November 2015 in southern Jiangsu Province.

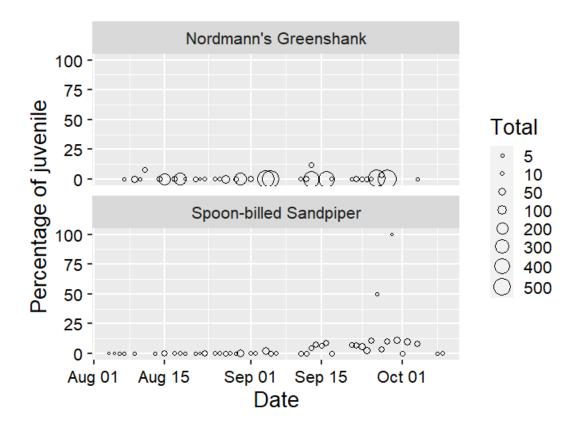


Figure S3. The percentage of juvenile Spoon-billed Sandpipers and Nordmann's Greenshanks recorded from August to October 2015 in southern Jiangsu. The size of the symbol corresponds to the number of birds aged.

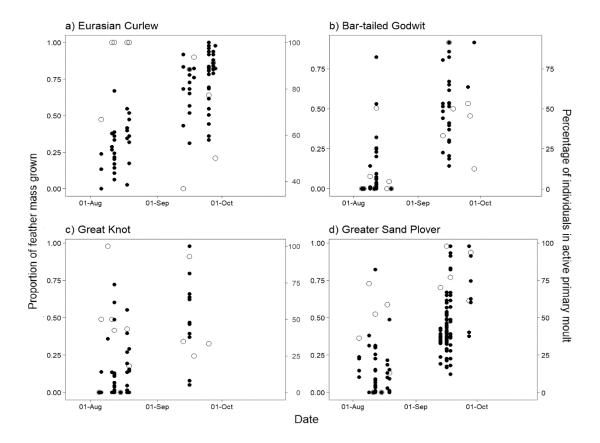


Figure S4. Proportion of feather mass grown (filled circles) and percentage of individuals in active moult (empty circles) for four shorebird species in southern Jiangsu during the autumn migration in 2015. Each filled point represents an individual, and each empty point represents all individual(s) whose moult score has been obtained on a single survey day. We used the relative feather mass of the Whimbrel *Numenius phaeopus*, Bar-tailed Godwit *Limosa lapponica*, Red Knot *Calidris canutus* and Chestnut-banded Plover *Charadrius pallidus* for the Eurasian Curlew, Bar-tailed Godwit, Great Knot and Greater Sand Plover respectively.

Table S1. Percentage of marked juvenile and second calendar-year Spoon-billed Sandpipers resighted at the study sites between 2015-2019, out of all the juvenile and second calendar-year Spoon-billed Sandpipers marked on the Russian breeding grounds in the corresponding years (assuming no mortality after banding).

Year	Percentage of marked juveniles	Percentage of marked second calendar-years	
2015	0%	4.44%	
2016	0%	7.14%	
2017	0%	15.71%	
2018	1.92%	6.82%	
2019	2.04%	7.27%	

Table S2. The mean moult start date ( $\pm$  SE) and mean moult duration ( $\pm$  SE) for four shorebird species during their southward migration in autumn 2015.

Species	Start date	Duration	Type of moult data <sup>1</sup>
Bar-tailed Godwit	August 17 ± 1.56 days	$57.77 \pm 4.46 \text{ days}$	2
Eurasian Curlew	July $28 \pm 5.32$ days	$65.46 \pm 8.64  days$	3
Great Knot	August $16 \pm 2.40$ days	$56.19 \pm 10.20 \ days$	5
Greater Sand Plover	August $12 \pm 5.40$ days	$75.62 \pm 11.66 \text{ days}$	3

<sup>&</sup>lt;sup>1</sup>The type of moult data is determined primarily by the stage(s) of moult of the individuals sampled as defined in Underhill *et al.* (1990). For type 2 moult data, the probability of sampling pre-moult, inmoult and post-moult individuals should be equal. Type 3 requires individuals in moult; type 5 requires that individuals sampled are representative of the part of population pre-moult and in moult.

## References

Underhill, L. G., Zucchini, W. and Summers, R. W. (1990) A model for avian primary moult data types based on migration strategies and an example using the redshank *Tringa totanus*. *Ibis* 132: 118–123.